# ND Community Action Partnership Conference

#### JOSHUA A. BOSCHEE REPRESENTATIVE, DISTRICT 44

#### RESEARCH CONDUCTED BY: MEGAN EVJEN NDSU HUMAN DEVELOPMENT & FAMILY SCIENCE/ MSU SOCIAL WORK INTERN



## **50 Years of Success**

Community Action changes people's lives, embodies the spirit of hope, improves communities, and makes America a better place to live.

We care about the entire community, and we are dedicated to helping people help themselves and each other.

# North Dakota by the Numbers

#### • 723, 393

• ND estimated population in 2013 - up from 674,344 (2010)

#### • \$57,084

• per capita average individual income - more than double the \$25,592 in 2000

#### • \$94,000,000

• Bank of ND profit this year, 10<sup>th</sup> consecutive year

#### • \$117,058,989

budget surplus as of Feb 2014 (8 or 24 months)

o on track to be \$457 million on June 30, 2015

#### • \$4,424,159,728

- o funds in reserve accounts as of Feb 2014
- \$1.7 billion in the Legacy Fund alone

# The Flickertail State

- Lowest Unemployment in the Nation
- 2<sup>nd</sup> Highest Growth in Personal Income
- Highest Trust in State Government
- Highest Affiliation with Religion/Spirituality
- Record Amount of Charitable Giving
- Record Investment of State Dollars in Physical Infrastructure & Education

# A few other numbers...

### • 54,330

- SNAP recipients in ND
  - × 25,190 total cases, down approx. 2,000 a year ago
    - 24,736 children under 18
    - 4,849, 60 or older

#### • 1,412

- Families receiving child care assistance
  - × 2,540 children, up approx. 800 over a year ago
  - × \$534, average payment per family

## • 13,036

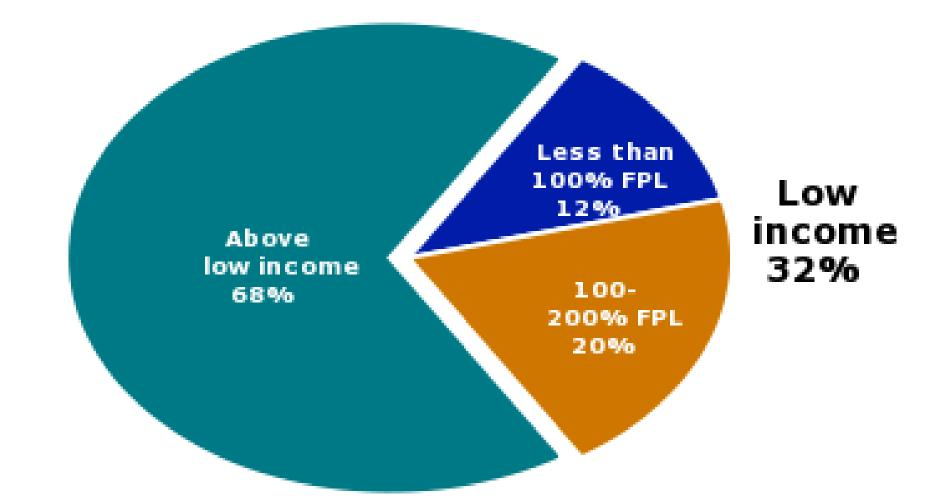
- Households receiving LIHEAP assistance
  - × Down 750 from a year ago, but an increase of \$130 per household

# 2014 Federal Poverty Guidelines

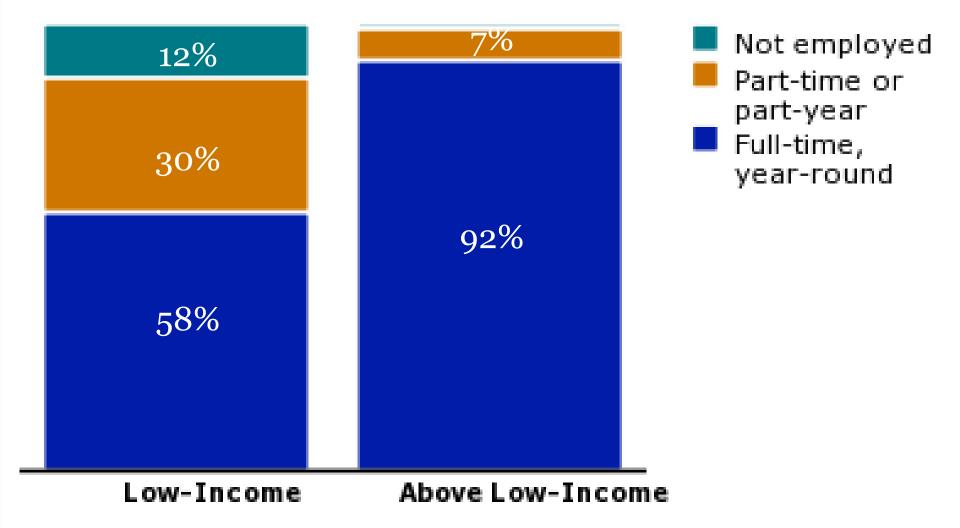
Family or House Hold Size:	100%
1	\$11,670
2	\$15,730
3	\$19,790
4	\$23,850
5	\$27,910
6	\$31,970
7	\$35,610
8	\$40,090
For each additional household member add:	\$4,060

7.25 X 40 = 290 / wk X 52 weeks = 15,080 / yr

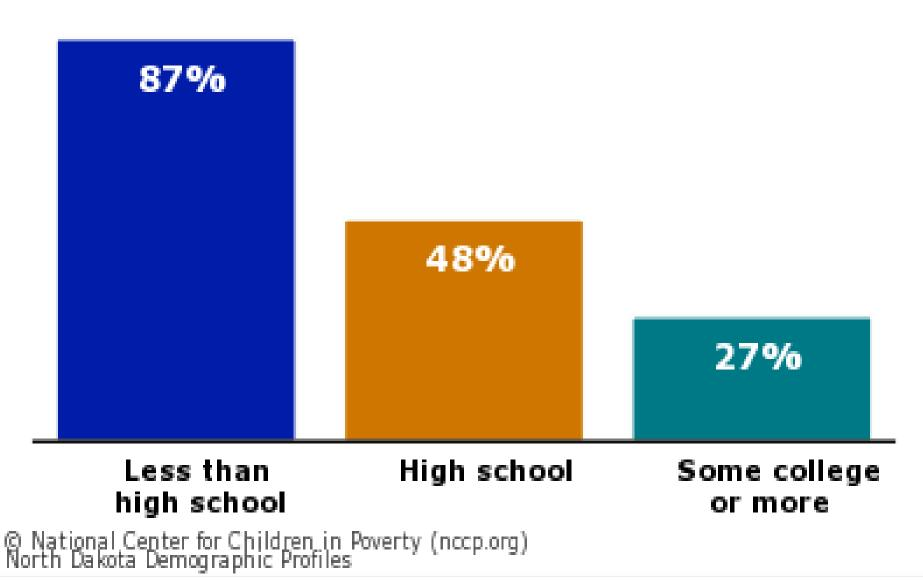
# Children in North Dakota, by Income Level, 2011



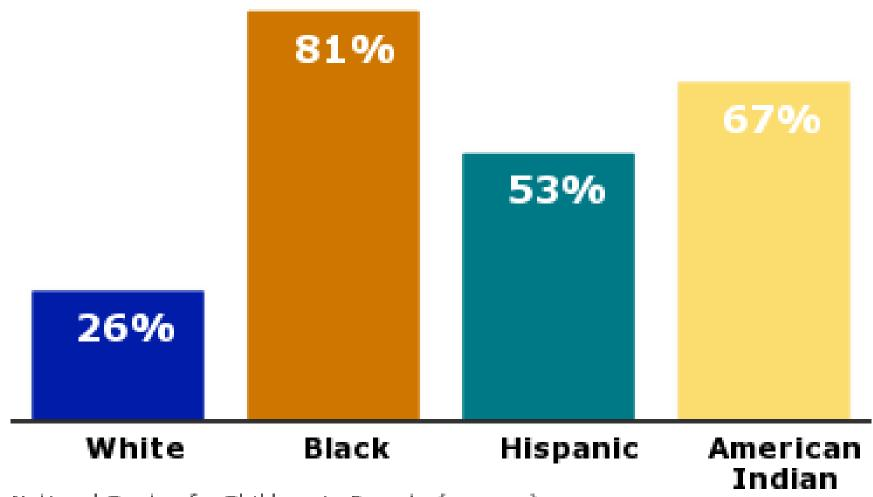
## Parents' Employment Status in North Dakota, by Income Level, 2011



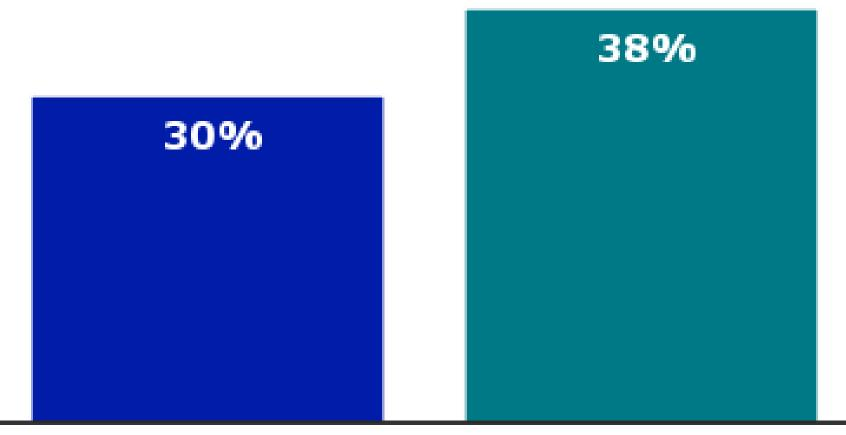
#### Children in Low-Income Families in North Dakota, by Parents' Education, 2011



### Children in Low-Income Families in North Dakota, by Race, 2011



## Children in Low-Income Families in North Dakota, by Residence, 2011



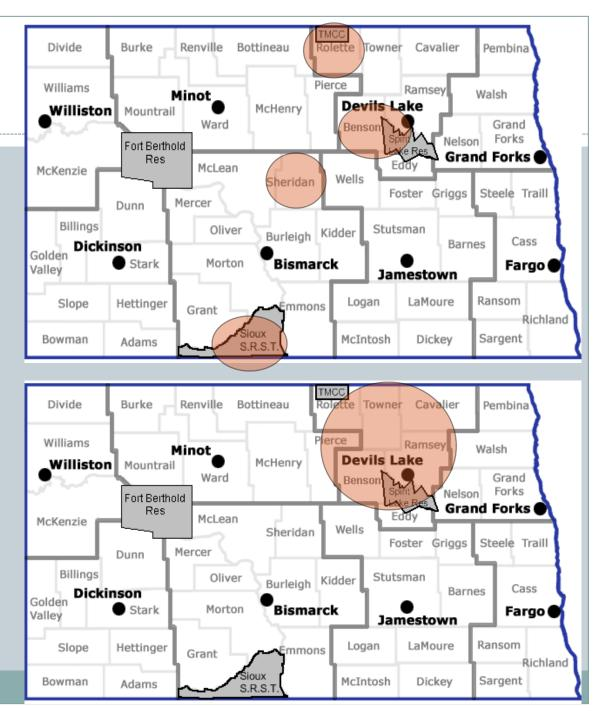
#### Urban

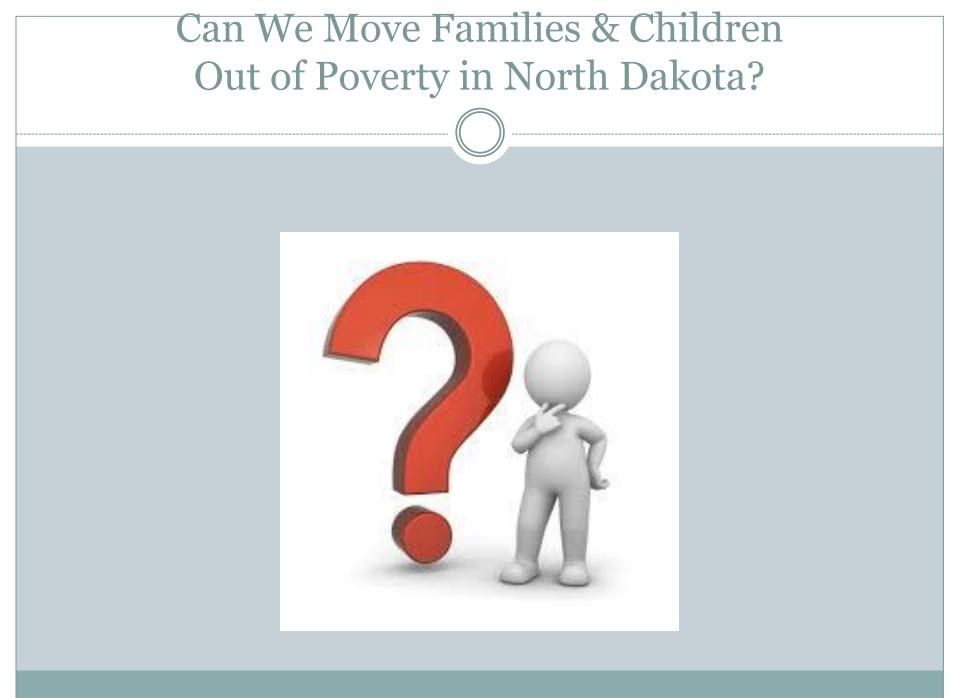
Rural

Sioux Cty - 41.5% Benson Cty - 41.9% Rolette Cty - 38% Sheridan Cty - 25.7% Grant Cty - 25.5%

#### Region III – 30.7%

- ND Compass





# The Perfect Storm!

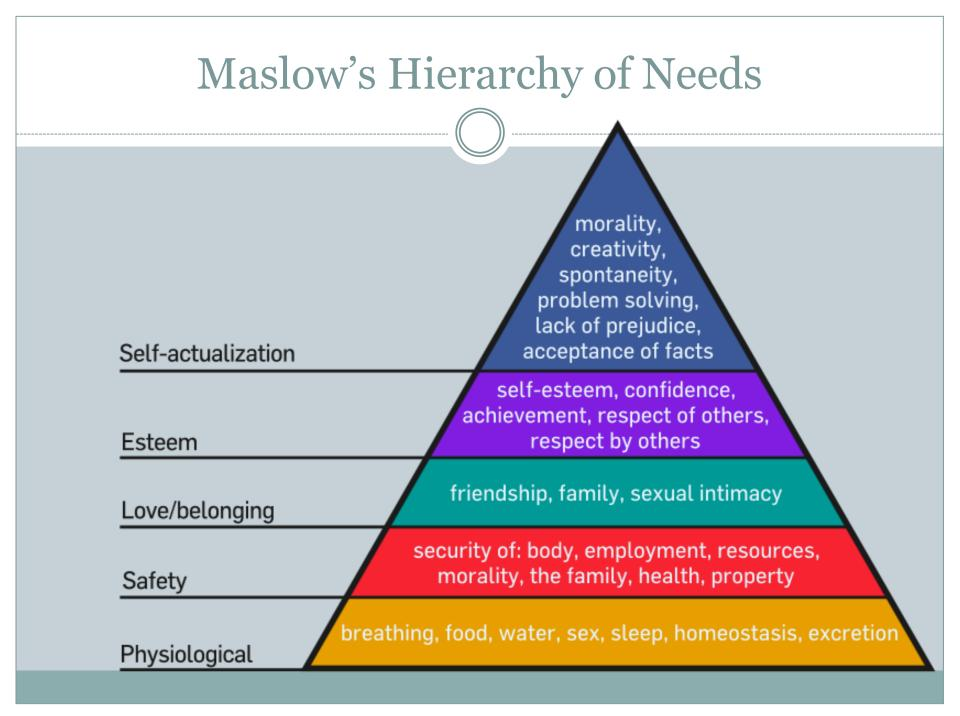
Small state population

+ low percentage of citizens accessing services

+ growing state surpluses & savings

+ strong community-based networks

= North Dakota can be a **pioneer** in lifting families **out of poverty**.



# We Know What Works

- Safe & Affordable Housing
- Access to Nutritious Food & Healthcare
- Investment in Early Childhood Education & Child Care
- Earned Income Tax Credit
- Individual Development Account
- Workforce Training & Educational Opportunities

# If only there were an organization in our state that works with these issues....

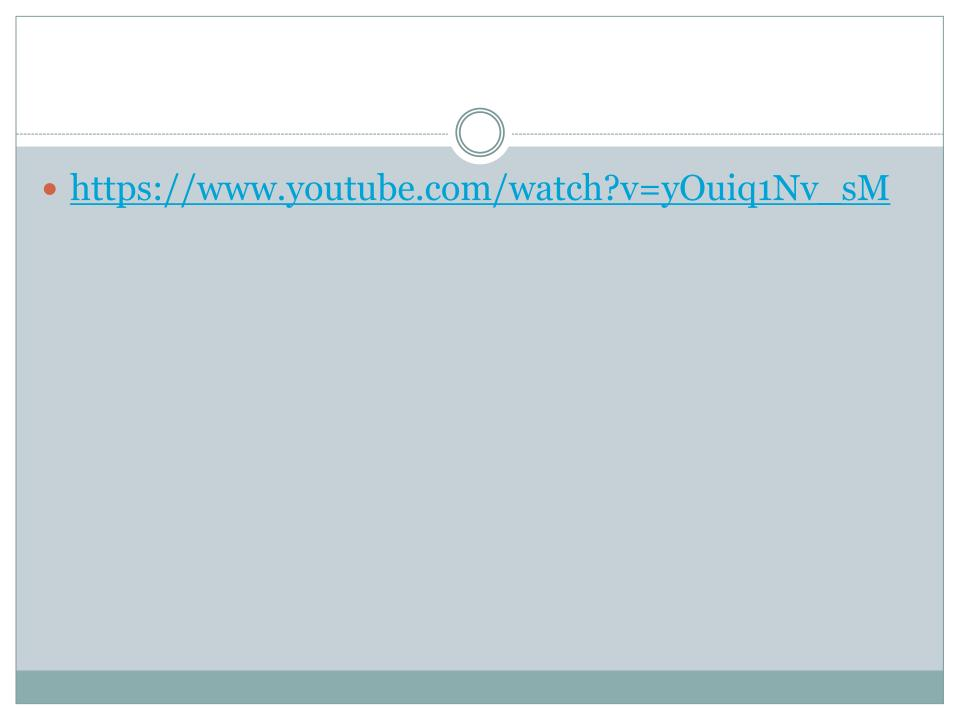
# A Huge Favor To Ask....

## • Educate Your Community

## Meet Your Policy Makers

- o School Board Members
- o City/County Commissioners
- Legislators

## • Empower Those You Serve



## Resources

- ND Rev-E-News, OMB (March 2014) http://www.nd.gov/fiscal/docs/revENews/201403news.pdf
- Status of the General Fund, Government Finance Committee (March 13, 2014) -<u>http://www.nd.gov/omb/docs/govt-finance-cmte-3-13-14.pdf</u>
- ND Dept of Human Services Quarterly Insight Report -<u>http://www.nd.gov/dhs/info/pubs/docs/qtrly-budget-insight-july13-dec13.pdf</u>
- National Center for Children in Poverty -<u>http://www.nccp.org/profiles/ND\_profile\_6.html</u>